

HOWTO USEPRODUCTGUIDE

interactive







Use this product to achieve a crusted


AK 4111 LIGHT RUST DEPOSIT

The ideal product to create special rust effects on your models. This is due to the especially designed enamel paint which, when dry has a light surface texture. Perfect to obtain that crusted rust effect.





Shake very well before use, and apply straight from the jar in the desired areas and let it dry for 10-15 minutes.



Take a brush moist with thinner and blend in the paint until satisfied with the result.

Due to the very fine texture of the paint, you can achieve a realistic crusted rust effect. We recommend you work in layers for the best results.



Apply the paint directly from the jar, in one or more layers on parts of your model.



With a moist brush you actually push the paint in place, creating layers.



You can keep repeating this until you are happy with the effects. Make sure you allow enough drying time between each layer.



The more layers you add the stronger the effect will be







HOWTO USEPRODUCTGUIDE

interactive

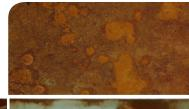


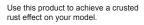


K 4112 Medium Rust Dev CRUSTED BUST DEPOSITS (CEDEPOSITS) (CEDEPOSITS) (CEDEPOSITS) (CEDEPOSITS)

AK 4112 MEDIUM RUST DEPOSIT

The ideal product to create special rust effects on your models. This is due to the especially designed enamel paint which, when dry has a light surface texture. Perfect to obtain that crusted rust effect.





Shake very well before use, and apply straight from the jar in the desired areas and let it dry for 10-15 minutes.



Take a brush moist with thinner and blend in the paint until satisfied with the result.



Due to the very fine texture of the paint, you can achieve a realistic crusted rust effect. We recommend you work in layers for the best results.



Apply the Crusted Rust deposit in one or more layers in the desired areas of your model.



After the paints is almost dry, use a flat moist brush and push the paint in place.



Because of the light texture of the paint you can easily achieve crusted rust effects.



This product has numerous possibilities depending on your taste and the effects you want to achieve. The intensity depends on the number of layers you apply.







USEPRODUCT









Use this product to achieve a crusted


rust effect on your model.

AK 4113 **DARK RUST DEPOSIT**

The ideal product to create special rust effects on your models. This is due to the especially designed enamel paint which, when dry has a light surface texture. Perfect to obtain that crusted rust effect.



Shake very well before use, and apply straight from the jar in the desired areas and let it dry for 10-15 minutes.



Take a brush moist with thinner and blend in the paint until satisfied with the result.



Due to the very fine texture of the paint, you can achieve a realistic crusted rust effect. We recom-mend you work in layers for the best results.



Prepare your model or accessory with a base coat.



Apply the paint genrously on your model. preferably in several layers.



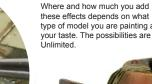
Push the paint in place with a moist brush in a dabbing manner.



When completly dry the effects become clear. You will notice a light texture. Ideal for crusted rust effects in scale.

Where and how much you add these effects depends on what type of model you are painting and







0